# SBCC Application Guide for Promise Students

#### STEP 1

Go to sbcc.edu (Chrome browser works best)

#### STEP 2

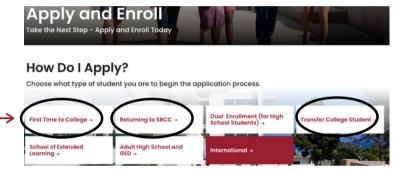
STEP 3

Click on

"Apply and Enroll"



• Click on "First Time to College"



# STEP 4

Click on "Apply to SBCC"



# STEP 5

- Click on "Create an Account" or "Sign In"
- In this example we will click on "Create an Account"
- If you already have a CCC-Apply Account, log in and skip to Step 9



#### CCC-APPLY SUPPORT

If you have problems logging in, call 1-877-247-4836

# \* \* \* I M P O R T A N T \* \* \*

- Use your full Legal Name (the name listed on your birth certificate)
- If you do not have a Social Security Number (SSN) or Taxpayer Identification check the appropriate boxes and complete an AB540 Form to submit to SBCC's Admissions & Records Department ask SBCC staff for the form.

#### STEP 6

- Click on "Begin Creating an Account"
- Important: This is NOT the same as your SBCC Pipeline Account

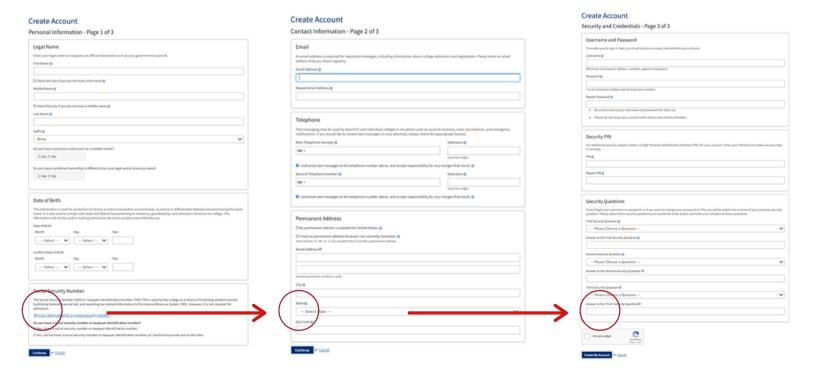


Create Your OpenCCC Account

You Must Have an Email Address

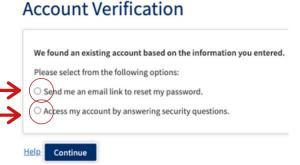
#### STEP 7

- Create your CCC-Apply Account
- Click on "Continue" after completing each page
- Write down your username password, safety pin and security questions & answers for future use



# PREVIOUS ACCOUNT FOUND?

 If an existing account is found select one of the 2 options listed and click "Continue"



#### STEP 8

 Close the window and repeat steps
 1-4 to return to CCC-Apply and sign in with the Username and Password you just created.



# STEP 9

 Click on "Start a New Application" for the term you are applying for



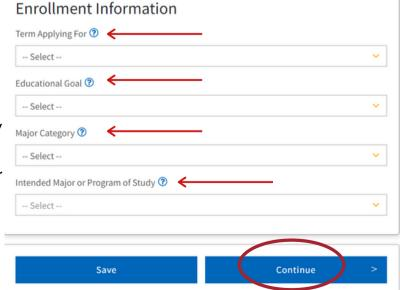
#### STEP10

# Complete your "Enrollment Information"

- "Term Applying For"
  - Select the term you are applying for
- "Educational Goal"
  - Select a Goal that fits best
- "Major Category"
  - Select a category that best represents your intended major, degree, or program of study
- "Intended Major or Program of Study"
  - Select a program of study that best fits your current goal

Note: you can update any of this info later in your SBCC Student Account

Next Click "Continue"

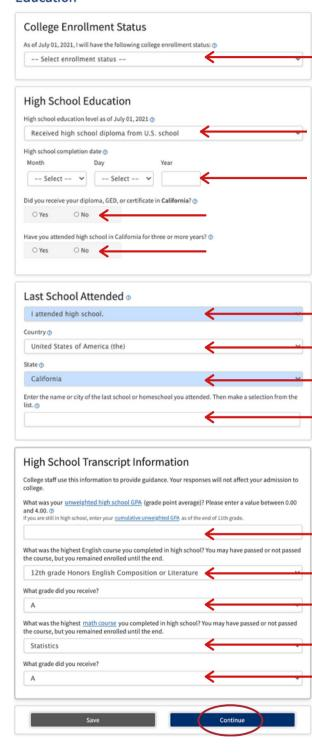


# Have your Transcript ready for this section!

#### Complete the "Education" Section

- "College Enrollment Status"
  - High school seniors select: "First-time student in college (after leaving high school)
- "High School Education"
  - Select your High School Education Level you will have completed when you start the term at SBCC
  - "Completion Date": The date you will graduate from High School, pass the GED, or receive a certificate of equivalency; estimate if unsure of the exact date
  - "High school / GED in California": Select the answer for both questions that best fir your high school / GED completion
- Complete "Last School Attended" Section
  - Select the County and State for the school
  - "Name of School / Home School Attended"
- Complete "High School Transcript Information"
  - Enter your "unweighted high school GPA"
    - Unweighted GPA has a maximum value of 40
  - Using your transcript enter your last completed English and Math Course & Grade
- Next click "Continue"

#### Education



# **Local High School Name Key**

- SBHS: Santa Barbara Senior High School, Santa Barbara
- SMHS: San Marcos Senior High School, Santa Barbara
- DPHS: Dos Pueblos Senior High, Goleta
- La Cuesta HS: La Cuesta Continuation High, Santa Barbara
- Quetzal / Alta Vista HS: Alta Vista Alternative Hs, Santa Barbara
- Carpinteria HS: Carpinteria Senior High, Carpinteria
- Bishop Garcia Diego HS: Bishop Garcia Diego High School, Santa Barbara
- Olive Grove HS: Olive Grove Charter Santa Barbara, Santa Barbara
- SBCC Middle College: Alta Vista Alternative Hs, Santa Barbara

#### Complete Citizenship / Military Section

- "Citizenship & Immigration"
  - Select the response that best represents your status. This information will not be used to determine your admission to SBCC
- "U.S. Military/Dependent of Military"
  - Select your U.S. Military Status as of the day before you start the semester you are applying for
- Next click "Continue"

# Special Note:

- You may be asked to provide additional information based on your specific situation, for example a Visa
   Type or an Alien Registration Number
- If you choose Other and you do not have a Visa you will click on the No Documents box
- If Other is your answer to this section you will also need to complete an AB540 Form and submit it to our Admissions and Records Department
- You can find the AB540 Form and instructions on the Admissions & Records page of the SBCC website

#### STEP 13

#### **Residency Section**

- "California Residence"
  - Indicate yes or no if you have lived in California for two years or more
  - This information will not be used to determine your admission to SBCC
- "Out-of-State Activities"
  - Select if any apply to you
- "Special Residency Categories"
  - Indicate whether or not you have ever been placed in court-ordered Foster Care
- Next click "Continue"

# Residency California Residence

Citizenship/Military

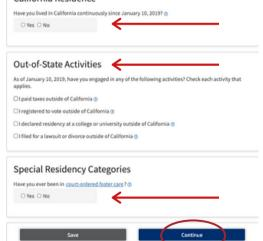
U.S. Citizen

None apply to me

Citizenship & Immigration

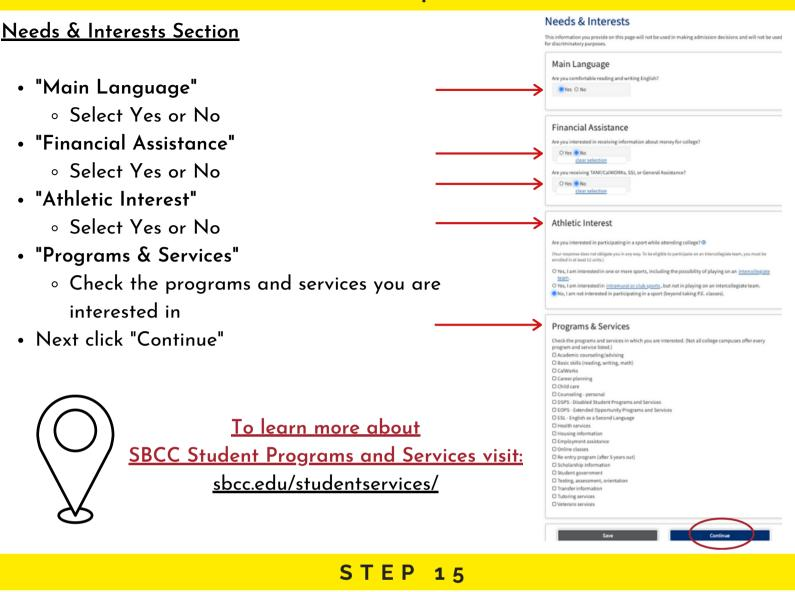
U.S. Military status as of January 10, 2021 @

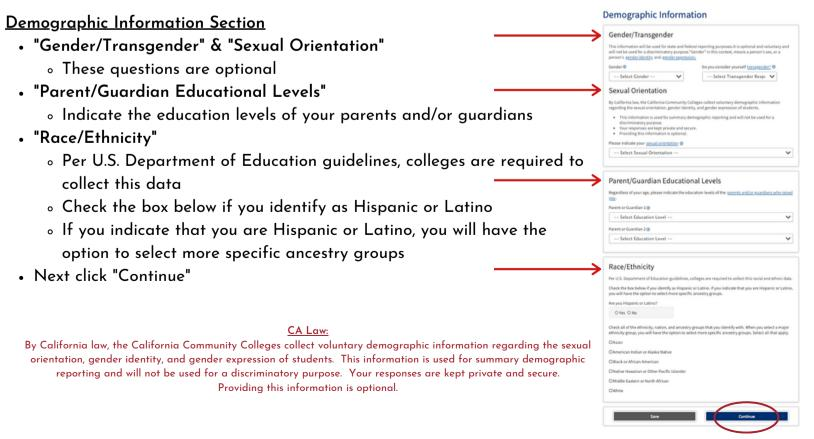
U.S. Military/Dependent of Military



# **HELPFUL TOOLS!**

- If you have any problems with your application call 1-877-247-4836
- Click on the (?) for definitions and explanations





#### Supplemental Questions

- "Future Transfer Plans"
  - The list of 4 year colleges/universities under Future
     Transfer Plans does not list all 4-year schools
  - If your transfer school isn't listed pick the one that best fits your current educational goals
- "Primary Language"
  - Select your primary language
- "Employment Expectation"
  - Estimate hours to be worked per week during semester
- "SBCC Promise"
  - If you meet SBCC Promise Eligibility Requirements,
     select: Yes, I consent/ I would like more information
- "Support SBCC"
  - Select Yes or No if you are interested in learning about the Foundation for SBCC and ways to support SBCC and its students
- Next click "Continue"

#### Supplemental Questions

Santa Barbara City College would like to gather some additional information on your application to college.

Future Transfer Plans

Future Transfer Plans

-- Select -
Primary Language

Primary Language

-- Select -
Employment Expectation

Hours to be worked per week during semester

-- Select -
SBCC Promise

I completed my secondary education within the Santa Barbara Community College District (southern Santa Barbara County from Gavida to Carpinteria) as part of the 2015-2016 (or afterligraduation high school class and I consent to releasing my application information to the SBCC Promise to the SECT conduction to determine if I am eligible to receive funds to cover required fees, books and supplies.

-- Select -
Support SBCC

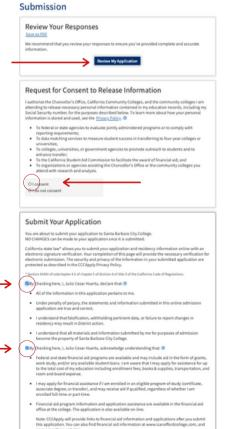
I am interested in learning about the Foundation for SBCC and ways to support SBCC and its students.

-- Select --

#### STEP 17

#### **Submission**

- "Review Your Responses"
  - NO CHANGES can be made to your application once it is submitted
- "Request for Consent to Release Information"
  - Consenting allows for CCC-Apply to submit your application to SBCC for admission
- "Submit Your Application"
  - Check both boxes to submit application
- Next click "Submit My Application"





If you have any issues with your CCC-Apply Account, call 1-877-247-4836

#### IT FOR YOUR RECORDS!

#### Confirmation

- Save it, print it or take a picture!
- Write down your CCC-ID and Confirmation #

#### Great Job, Your application was submitted. Confirmation your application for admission has been submitted to Santa Barbara City College CCCID College Santa Barbara City College Date & Time

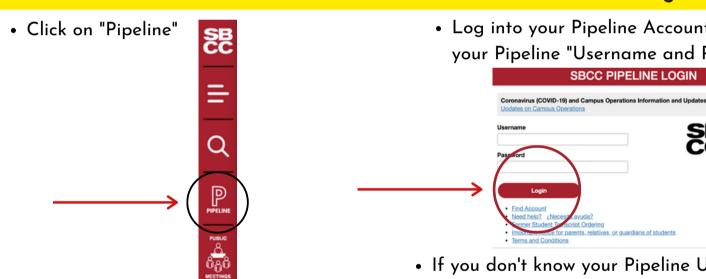
#### CREATING / LOGGING INTO YOUR SBCC PIPELINE ACCOUNT

It may take up to 24 hours before you can log onto your Pipeline Account. Some students may be able to log on within 15-30 of submitting their application. Continue to Step 18...

\*If after 24 hours you are still unable to log into your Pipeline Account after submitting your application contact the Enrollment Services Department 805.730.4086 or info@sbcc.edu

#### STEP 18

#### STEP 19



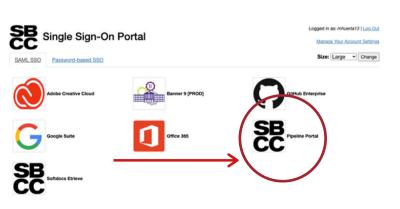
 Log into your Pipeline Account, using your Pipeline "Username and Password"

• If you don't know your Pipeline Username or Password click on "Find Account" first

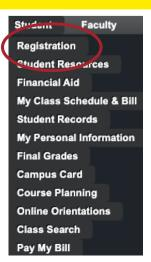
# STEP

#### STEP

Click on SBCC Portal



 Hover over the "Student" tab and click on "Registration"



#### STEP 23

 Click on "Check Your Pre-Registration requirements and Registration Appointment"




- Select a Term
- Next Select "Submit"

# **Registration Term**



#### STEP 24

- Your Registration Date and Time will be displayed
- You can register on or after your posted Registration Date
- If it has been 24 hours since you submitted your application and your Registration Date is not displayed, contact the Enrollment Services Department

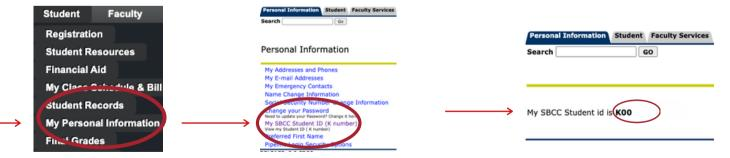


#### SBCC K #:

Your K# will displayed at the top right corner of this page.
Write your K# down or save it in your phone.
You will continue to use your K# while at SBCC, so have it handy!

#### STUDENT ID (K#)

 You can also locate your K# by hovering over the "Student" tab, then Click on "My Personal Information" then click on "My SBCC Student ID (K number)"



#### PROMISE OPT-IN

Are you eligible for the SBCC Promise?

Do you meet the following SBCC Promise Eligibility Requirements:

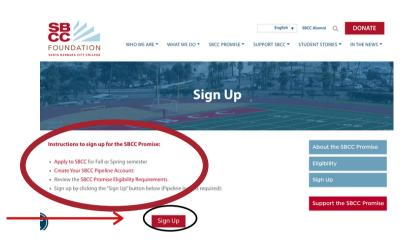
- Complete your secondary education within the Santa Barbara Community College District
- Enroll at SBCC for the fall or spring semester immediately after your high school graduation, GED completion, or the equivalent.

\*Local High School Seniors continue to Step 25 to Opt-In to the SBCC Promise \*

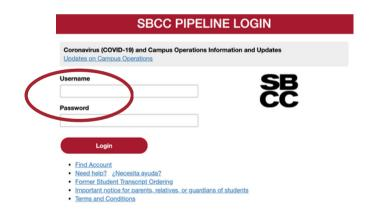
- SBCC Promise Sign-Up
  - Go to <u>www.sbccpromise.org</u>
  - Click on "Sign Up"



- Double check that you have completed all steps on the "Instructions List" below
- Next Click "Sign Up"



- Complete your SBCC Promise Sign Up
  - You will be routed to your "Pipeline Account"
  - Log into Pipeline



#### STEP 28

 "Opting-In" to the SBCC Promise



# STEP 29

Next then Click

"Opt-In" to sign up
for the

SBCC Promise

Click then "Submit"

The SBCC Promise

ACTION REQUIRED:

Opt-In: Yes, I would like to participate in the SBCC Promise. I have read and age to the eligibility requirement that II Ld over the eligibility requirement that II Ld over the deadline listed, I will be removed from the SBCC Promise. I would like to participate in the SBCC Promise. I was removed from the SBCC Promise overfract and will have a balance during the standard open and supplies.

Opt-Out: No, I choose not to participate.

#### NEXT STEPS

- To be eligible for the SBCC Promise you must complete your Financial Aid
  - FAFSA OR Dream Act OR CA College Promise Grant (CCPG)
- YES I have completed my Financial Aid Application
  - Log into our Pipeline Account to confirm SBCC has received your Financial Aid
  - Check if you have "Outstanding Requirements" and are required to submit additional documentation for your Financial Aid
  - Checking your Financial Aid Award on Pipeline:
    - Log into "Pipeline", Hover over "Student", Click "Financial Aid" > Click "Award"
  - Checking for Financial Aid Outstanding Requirements/Documents:
    - Log into "Pipeline", Hover over "Student", Click "Financial Aid", Click "Eligibility",
       "Select Aid Year", Click "Submit", Review "Student Requirements"
- NO / I DON'T KNOW If I have completed my required Financial Aid
  - o Contact the SBCC Financial Aid Office for additional support/assistance
    - SBCC Financial Aid Department Contact:
      - www.sbcc.edu/financialaid
      - (805) 730-5157
      - Virtual Front Desk
- Complete Orientation at sbcc.edu/orientation
- Register for Class Planning

# CONTACT THE ENROLLMENT SERVICES TEAM



Have questions?

• We are here to help!

Contact us!

Phone: (805)730-4086 (during phones hours)

• Email: info@sbcc.edu > Response time is within 24 business hours

